STUDYSYNC UNDERSTANDING THE CURRICULUM








OBJECTIVE

This presentation is intended to help you understand all the components of the StudySync program, including what is available with the online program.

WHAT YOU WILL LEARN

- Components of the StudySync curriculum
- How to use the online resources
- How to plan out a unit with StudySync









COMPONENTS OF STUDYSYNC

PRINT:

Teacher's Edition:

- Complete text selection lesson plans with discussion guide questions
- Writing prompts
- Full Text Study discussion questions and answer key to novel unit packet

ONLINE: <u>Student Edition</u>

- Student text selections with comprehension questions
- Extended Writing Lessons
- Online Close Reading for each literature selection
- StudySync TV (Student Discussions of Literature)
- Skills TV (Explanation and a model for key literary skills, including plot, theme, character development, tone, and setting.)
- Concept Definition Videos
- Additional lessons in Greek and Latin Roots; Figurative Language; Vocabulary

- Extended Writing Lessons
- Close Reading for each literature selection



Student Edition: (1 per unit)

• Student text selections with comprehension

questions

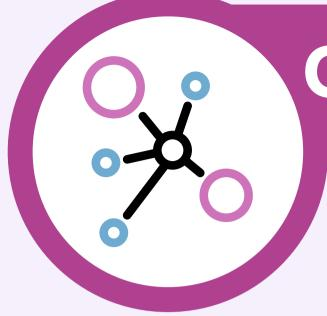


COMPONENTS OF STUDYSYNC

OTHER RESOURCES AVAILABLE IN ANNEX:

- Modified Pacing Guide: The modified pacing guide is better suited to an independent study model and the English Language Development path has been removed.
- Answer Keys: Online and print Focus and Think Questions, Access Handouts, Online StudySync TV, Unit Assessments, End of the Year Assessments
- Available Upon Request:
 - Yearlong Spelling Program with TE and Answer Key
 - Yearlong Vocabulary Program with TC and Answer Key





CONNECTING TO STUDYSYNC ONLINE

First - Make sure you have the correct link.

This can be found under the HCS website / Curriculum / Language Arts / StudySync / StudySync login

https://my.mheducation.com/login



TIPS

- Once you login, bookmark the site for easy access.
- If given the option to SAVE the username / password, this is a great idea.





PACING GUIDE

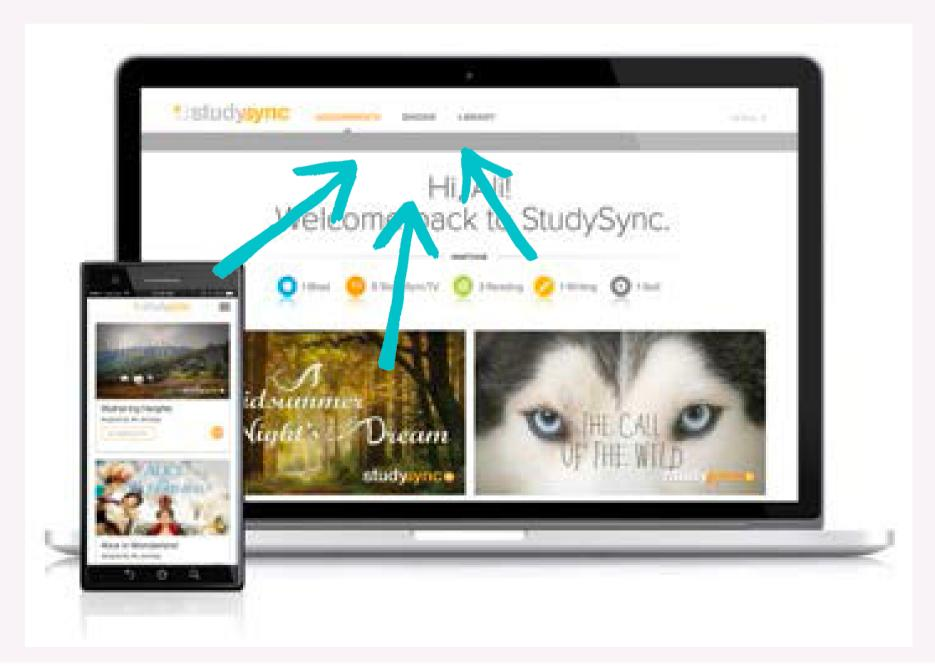
Pacing Guide: Grade 6 Unit 1 "Turning Points"

Instructional Path / Core Path	Extended Writing Project	Full Text Study	Answer Keys
(Blasts and Skill lessons are online only and will not be found in the printed materials)		Full Text Study: Hatchet (Alternate text: The Story of My Life) Discussion questions, vocabulary, and suggestions for comparative	Answer Keys in this packet related to the daily assignment: Online and Print "Think" (First Read) and "Focus" (Close Read)
Teacher's Edition pages = TE		reading selections for comparative reading selections are in the Teacher's Edition. The comparative selections are found within the online StudySync Library. TE Pages 494-515 (Hatchet) TE Pages 518-543 (The Story of My Life)	Questions Online SyncTV Discussions Access Handouts (A printed packet is available) Answer Key pages = AK
DAY 1 Blast: Turning Points First Read Hatchet TE 27			AK 1
DAY 2 Skill: Point of View TE 46			AK 4
DAY 3 Close Read: Hatchet TE 53			AK 6



ONLINE NAVIGATION TABS

Here you will see 3 navigation tabs across the top of the screen—Assignments, Binder, Library - and your name in the upper right corner.





VIEWING & COMPLETING ASSIGNMENTS

The program will open your StudySync Assignments tab. Here you can view all of the different assignments that you need to complete.

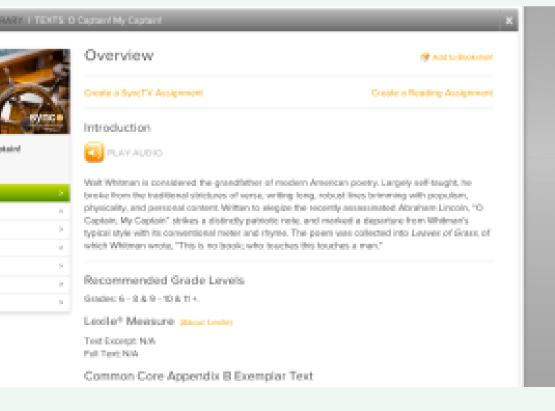


Click on an assignment to get started. For this example, we will view a First Read assignment. Read the Introduction. You can listen to the Introduction by clicking the Audio button.



Dyn'nitive .
Preview
Read
SyncEV
Think
Prompts
Losson Pas







VIEWING & COMPLETING ASSIGNMENTS

CLICK THE READ TAB. THIS IS WHERE YOU WILL READ AND ANNOTATE AN EXCERPT FROM THE TEXT.



YOU CAN LISTEN TO THE EXCERPT READ ALOUD BY **CLICKING ON THE AUDIO BUTTON. YOU CAN ALSO TRACK** YOUR THINKING BY INCLUDING NOTES AND HIGHLIGHTS. WHEN YOU HIGHLIGHT A PART OF THE TEXT, YOU WILL BE **PROMPTED TO ADD AN ANNOTATION AND CAN APPLY A** COLOR IF YOUR TEACHER HAS DIRECTED YOU TO DO SO.

THE THINK SECTION OF AN ASSIGNMENT ASKS YOU TO RESPOND TO SHORT ANSWER QUESTIONS.

Click the Split Screen Mode button to view the questions side-by-side with the text excerpt and your annotations. Click Save and continue after completing each question.



STUDYSYNC TV

Some Read assignments may include a StudySyncTV tab to view a StudySync®TV episode. These videos provide a model discussion between students about the text and writing prompt.

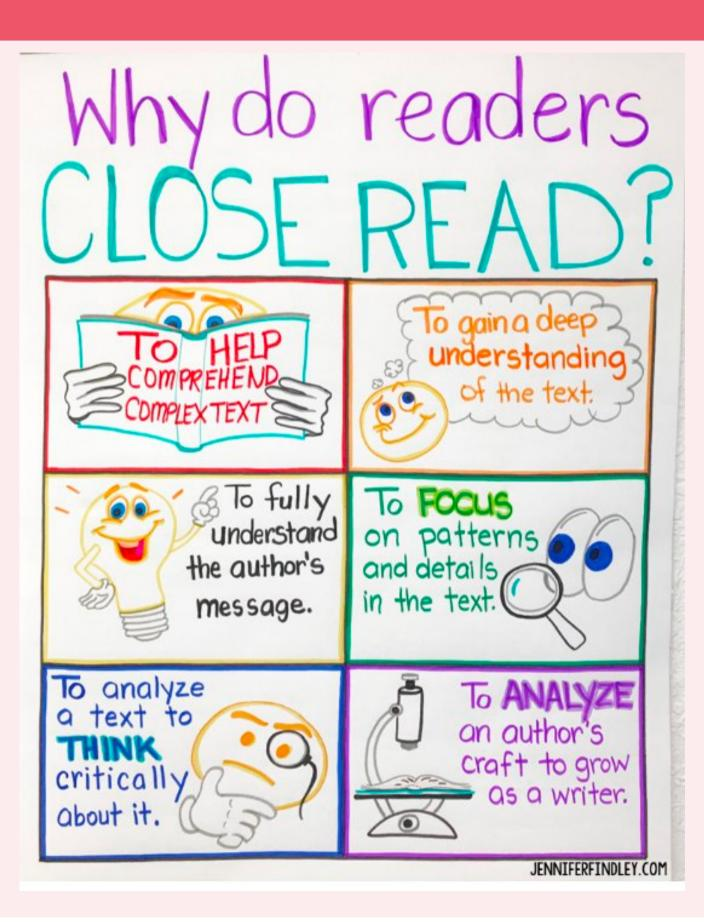


Use the closed captioning tool at the bottom right of the video to help you follow along with the students' discussion.

You can also use the transcript button to follow the students' conversation.



CLOSE READING






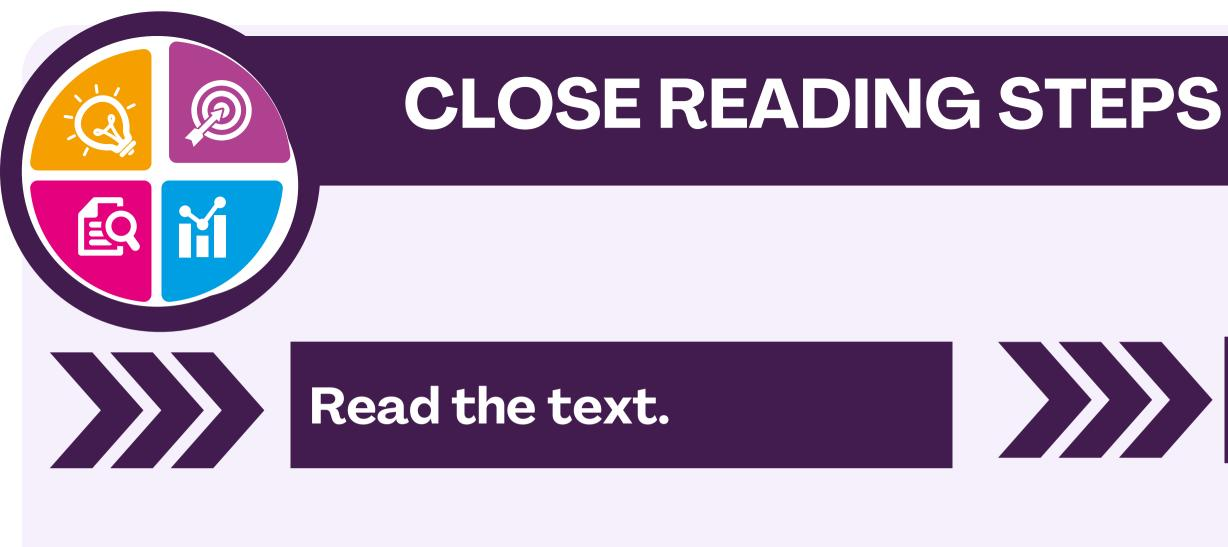
WHY CLOSE READ?

Close Reading - Middle School Reading Comprehension

Close Reading

Watch on 🕞 YouTube





Mark up the text.





Read the text. Yes, again.





Define Unknown Words.

Read the text -for the 3rd time.

Respond to the Reading.



Once your child completes a unit and is ready to move on, first -- CELEBRATE!! Then, you can check out your next unit's books/printables in the annex. For changing units online, contact David Arias at darias@hickmanschools.org.



TECH SUPPORT

For Login information and changing units contact:

David Arias - darias@hickmanschools.org

For StudySync software support contact:

1 (800) 437-3715